

#### **SPECIFICATIONS**

Lead Welled	Body: PPS (Ryton R-4)				
Insert Wetted Materials:	Sensor: PEI (Ultem 1000)				
materiale.	O-Ring: EPDM				
Temperature Rat	ing:				
Operating:	32° F to 140° F (0° C to 60° C)				
Storage:	-20° F to +160° F (-29° C to +71° C)				
Flow Range:	0.1 to 15 fps (0.03 to 4.6 m/s)				
Accuracy:	Typically ±2% of reading				
Operating Pressure:	150 psi @ 73° F (10 bar @ 23° C) 100 psi @ 140° F (7 bar @ 60° C)				
Transducer	Supply Voltage: 7.5V (dc) min. to 36V (dc) max				
Excitation:	Quiescent Current: 200 μA (typical)				
Output Frequency:	0 to 100 Hz				
Output Pulse Width:	4 ms				
Electrical Cable for Insert Electronics:	36 inches (914.4 mm) of 18 AWG, solid copper, "Direct Burial" (UL 493 & 83)				





# QS200 INSERTION ULTRASONIC FLOWMETER SADDLE FOR LARGE PIPE SIZES

The 6, 8, 10, and 12 inch saddles are designed exclusively for the QS200 Insertion Ultrasonic Flowmeter. Supporting commercial and agricultural irrigation applications on large size pipes, the QS200 will accurately provide the information your controller needs to display the flow rate and accumulated total.

#### FEATURES / BENEFITS

- · Low-cost, effective and easy installation
- No moving mechanical parts (low-maintenance)
- Simple two-wire connector (for power and pulse)
- Compatible with irrigation controllers (common name brands)
- High accuracy: ± 2.0% of reading (compared to full scale accuracy)
- Provides extended leak detection down to 0.1 fps (0.03 m/s)
- LED light indicators: (green for power and amber for pulse)
- Patented design
- Ideal for clean water flow measurement
- External wiring: (direct burial wire)

#### **INSERT DESCRIPTION**

Designed for above and below grade applications, such as irrigation, municipal and underground monitoring where the flow rates are between 0.1 to 15 fps (0.03 to 4.6 m/s) and temperatures are below 140° F ( $60^{\circ}$  C). QS200 inserts are supplied with two single conductors, 18 AWG solid copper wire leads that are 36 inches (914.4 mm) in length with UL Style 116666 direct burial insulation.

# **APPLICATIONS**

- Agriculture Irrigation
- Turf / Landscape Irrigation Systems
- Micro Irrigation Systems
- Groundwater Monitoring
- Sub-Metering Applications:
  - » High Rise Tenant Buildings
  - » Apartment Complex
  - » Universities
  - » Commercial Businesses
  - » Processing Facilities

**APPROVALS** 

**IP68** 

 $\epsilon$ 



## FLOW INSERT/SADDLE SELECTION CHART

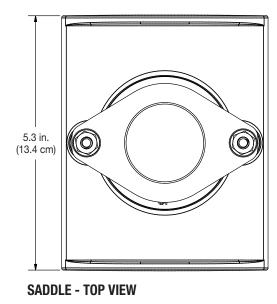
FLOW INSENT/SADDLE SELECTION CHART									
Flowmeter Model	Description	Operating Range (Min.)	Operating Range (Max.)	Maximum Water Pressure"	Meter Material	Gasket Material	Saddle Material	Clamp Material	
146090-01	6 in. (ASME pipe) w/ sensor	.1 ft/sec (9 GPM)*	15 ft/sec (1350 GPM)*	150 PSI @ 73°F (10 bar @ 23°C)	Ryton	Silicone	Aluminum	Stainless Steel	
146090-02	8 in. (ASME pipe) w/ sensor	.1 ft/sec (15 GPM)*	15 ft/sec (2300 GPM)*	150 PSI @ 73°F (10 bar @ 23°C)	Ryton	Silicone	Aluminum	Stainless Steel	
146090-03	10 in. (ASME pipe) w/ sensor	.1 ft/sec (24 GPM)*	15 ft/sec (3650 GPM)*	150 PSI @ 73°F (10 bar @ 23°C)	Ryton	Silicone	Aluminum	Stainless Steel	
146090-04	12 in. (ASME pipe) w/ sensor	.1 ft/sec (35 GPM)*	15 ft/sec (5300 GPM)*	150 PSI @ 73°F (10 bar @ 23°C)	Ryton	Silicone	Aluminum	Stainless Steel	
146090-05	6 in. (Tube) w/ sensor	.1 ft/sec (8 GPM)*	15 ft/sec (1230 GPM)*	150 PSI @ 73°F (10 bar @ 23°C)	Ryton	Silicone	Aluminum	Stainless Steel	
146090-06	8 in. (Tube) w/ sensor	.1 ft/sec (15 GPM)*	15 ft/sec (2200 GPM)*	150 PSI @ 73°F (10 bar @ 23°C)	Ryton	Silicone	Aluminum	Stainless Steel	
146090-07	10 in. (Tube) w/ sensor	.1 ft/sec (23 GPM)*	15 ft/sec (3500 GPM)*	150 PSI @ 73°F (10 bar @ 23°C)	Ryton	Silicone	Aluminum	Stainless Steel	
146090-08	12 in. (Tube) w/ sensor	.1 ft/sec (85 GPM)*	15 ft/sec (5100 GPM)*	150 PSI @ 73°F (10 bar @ 23°C)	Ryton	Silicone	Aluminum	Stainless Steel	
		( /	(0.00 an iii)	(10 54: 0 20 0)				0.000	
Saddle Only Model	Description	Operating Range (Min.)	Operating Range (Max.)	Maximum Water Pressure"	Meter Material	Gasket Material	Saddle Material	Clamp Material	
	Description 6 in. (ASME pipe)	Range	Operating Range	Maximum Water					
Model	6 in.	Range (Min.)	Operating Range (Max.)	Maximum Water Pressure" 150 PSI @ 73°F	Material	Material	Material	Material Stainless	
Model 146080-01	6 in. (ASME pipe) 8 in.	Range (Min.) N/A	Operating Range (Max.) N/A	Maximum Water Pressure" 150 PSI @ 73°F (10 bar @ 23°C) 150 PSI @ 73°F	Material N/A	Material Silicone	Material Aluminum	Material Stainless Steel Stainless	
Model 146080-01 146080-02	6 in. (ASME pipe) 8 in. (ASME pipe) 10 in.	Range (Min.) N/A N/A	Operating Range (Max.) N/A	Maximum Water Pressure" 150 PSI @ 73°F (10 bar @ 23°C) 150 PSI @ 73°F (10 bar @ 23°C)	Material N/A N/A	Material Silicone Silicone	Material Aluminum Aluminum	Material Stainless Steel Stainless Steel Stainless	
Model 146080-01 146080-02 146080-03	6 in. (ASME pipe) 8 in. (ASME pipe) 10 in. (ASME pipe) 12 in.	Range (Min.) N/A N/A	Operating Range (Max.) N/A N/A	Maximum Water Pressure** 150 PSI @ 73°F (10 bar @ 23°C) 150 PSI @ 73°F (10 bar @ 23°C) 150 PSI @ 73°F (10 bar @ 23°C)	Material N/A N/A N/A	Material Silicone Silicone Silicone	Material Aluminum Aluminum Aluminum	Stainless Steel Stainless Steel Stainless Steel Stainless Steel Stainless	
Model 146080-01 146080-02 146080-03 146080-04	6 in. (ASME pipe)  8 in. (ASME pipe)  10 in. (ASME pipe)  12 in. (ASME pipe)  6 in.	Range (Min.) N/A N/A N/A N/A	Operating Range (Max.) N/A N/A N/A	Maximum Water Pressure" 150 PSI @ 73°F (10 bar @ 23°C) 150 PSI @ 73°F (10 bar @ 23°C) 150 PSI @ 73°F (10 bar @ 23°C) 150 PSI @ 73°F (10 bar @ 23°C)	N/A N/A N/A N/A	Material Silicone Silicone Silicone	Material Aluminum Aluminum Aluminum Aluminum	Stainless Steel Stainless Steel Stainless Steel Stainless Steel Stainless Steel Stainless Steel Stainless	
Model 146080-01 146080-02 146080-03 146080-04 146080-05	6 in. (ASME pipe)  8 in. (ASME pipe)  10 in. (ASME pipe)  12 in. (ASME pipe)  6 in. (Tube)  8 in.	Range (Min.) N/A N/A N/A N/A N/A	Operating Range (Max.)  N/A  N/A  N/A  N/A  N/A	Maximum Water Pressure* 150 PSI @ 73°F (10 bar @ 23°C) 150 PSI @ 73°F (10 bar @ 23°C) 150 PSI @ 73°F (10 bar @ 23°C) 150 PSI @ 73°F (10 bar @ 23°C)	N/A N/A N/A N/A N/A	Material Silicone Silicone Silicone Silicone	Material Aluminum Aluminum Aluminum Aluminum Aluminum	Stainless Steel Stainless	

<sup>\*</sup>Nominal flow rate shown. Actual flow is dependent on pipe schedule (wall thickness).

\*\* Maximum water pressure for larger line sizes would be based on the material of the sensor, adapter, and pipe.

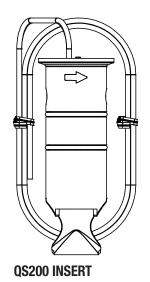
Pressure is also derated due to temperature (1.20 psi / °F).

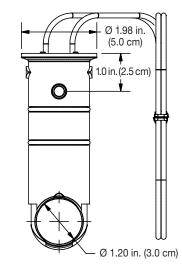
# **DIMENSIONS**



3.9 in. (9.9 cm) 4.3 in. (10.9 cm)

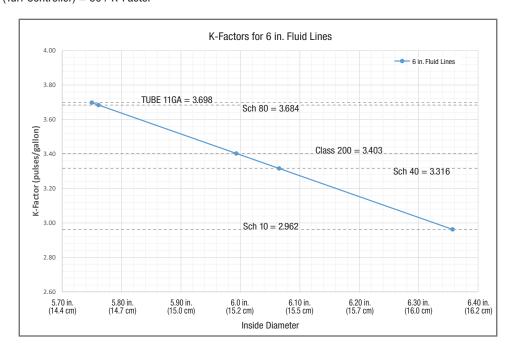
SADDLE - FRONT VIEW





# **K-FACTORS**

K-Value Formula (Turf Controller) = 60 / K-Factor



## K-FACTORS CONTINUED

